

Logging in

Go to www.cascaid.co.uk/kudos-ad

If you have a username and password, enter it in the 'Log in' section.

If your adviser has given you a licence code, enter it in the 'Sign up' section. This will allow you to create your own username and password.






Starting Points

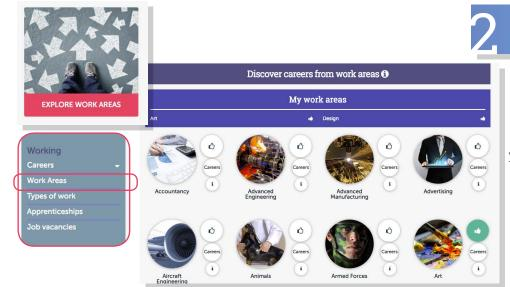
There are four main routes through Kudos AD which are divided into four starting points. These are:

- MyFuture
- 2. Explore subjects
- 3. Explore work areas
- 4. Explore careers



Find your perfect career with MyFuture

Answer the Likes and Dislikes questions to help Kudos AD give you a personalised list of career ideas you might like. This assessment is referred to in Kudos AD as MyFuture.



Explore Work Areas

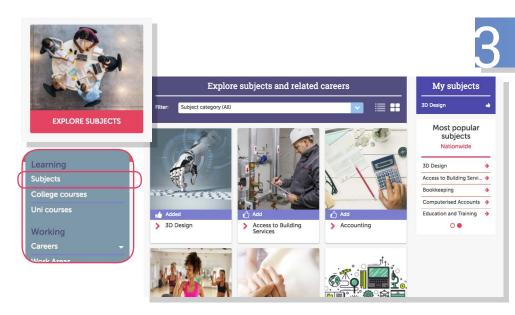
This section allows you to explore the careers available in a particular area of work. For example, you can explore the different career options available if you were interested in design. You can click on the work area you like or the careers circle to view related careers.

or Explore Types of Work



This section allows you to explore the careers according to your skills and interests. For example, you can search careers available if you are interested in numeracy or prefer practical work.

You can see which careers you matched to within each of the types of work by clicking 'My careers'. You can click on 'all careers' to view all the suggested careers.

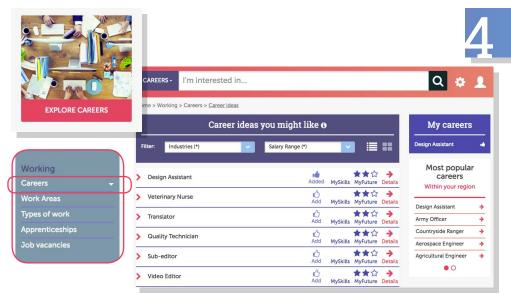


Explore Subjects

Use this starting point to search for careers according to the subjects you like. For example, you can explore the careers available if you studied applied sciences.

The add icon will allow you to save the subject to 'My Subjects'.

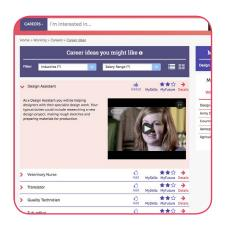




Explore Careers

Find a career that you want to know more about by searching here. You can search for the career you have in mind and see whether the career is suitable for you, or if not, then why not. You can also click on 'Details' to find out more about the career.

Career ideas



Kudos creates a personalised list of careers that you might like based on the information you have given so far in the MyFuture assessment.

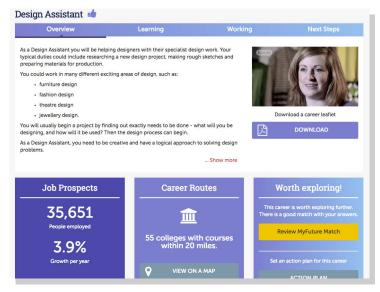



Click on the career title to view a summary including a video (most careers have a video). You also have the option of selecting 'Details' to explore more about the career including:



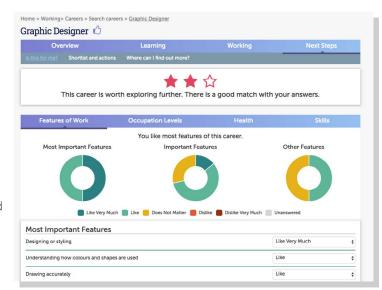
- An introduction to the career
- Job prospects is it a good career to be considering?
- Pay & Opportunities what salary can you expect to earn?
- How do I become what is the best way or ways to get into this career?
- What will I do? what will be your day-to-day tasks?
- What subjects will you need to study?
- Job prospects







You can see exactly why a career has been suggested and also review and maybe change the answers you have given Kudos AD.



My Profile

Kudos AD has a central area called 'My profile' where you can review your activities.



You can send questions to your adviser by using the 'My Adviser' feature. This is a feedback function allowing you to ask advisers questions and stay in touch outside of scheduled appointments.

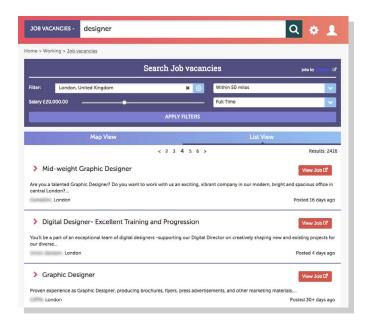


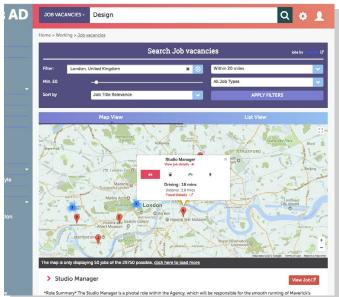


Job Vacancies

You can search live job vacancies either nationally or locally. Apply filter and find jobs that match your skills and experience.

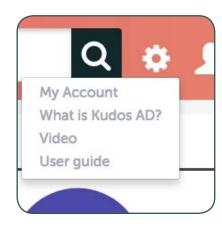







Cog Menu


My Account: you will be able to view your account details from here as well as change any information such as your password.





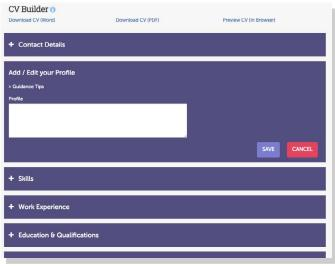
CV Builder

CV Builder: Kudos AD contains a structured CV builder to allow you to easily construct your CV. This can be located under 'Me' in 'My documents' on the left menu.



Create your own CV by clicking on the $\prime\prime\prime$ icon located alongside each section.

Each section contains guidance tips to help you build your CV.



My personality style

My Plans

My documents

CV Builder

General information

